

MS-SC18BB-G10 245-252

Series




HJT Solar cell is a new generation superior bifacial solar cell model made out of N-type wafer, which combines merits of crystalline silicon and thin film technology to form single composite structure. As one of most effective cell passivation technology in the market, HJT ensures solar cells deliver high efficiency and great power even in hot climate.

Higher Cell Efficiency


- Phosphorus fettering combines with double-sided microcrystal process to guarantee higher cell efficiency.
- Ultra-low temperature coefficiency ensures higher and more power output in high temperature environment.
- No LID, No PID, lead to zero degradation.

Maximum Module Power

- Half silicon ingot cutting wafer and SMBB technology to deliver higher energy output and lower power loss.
- The Natural bifacial symmetrical structure of HJT cell can effectively improve the power generation capacity on cell's backside.
- No LID and No PID effectively extends the PV module life.
- PV systems with Low LCOE with HJT modules



Front Side




Back Side

The specification and key features described in this datasheet may be deviated slightly and not guaranteed. Macsun Solar reserves the right to make any adjustment to the information described here at any time Without notice. Please always obtain the latest version of the datasheet from our website www.macsunsolar.com, or asking our sales for help. This datasheet could be considered as part of the contract if necessary, to make sure the products delivered is the same as order.

Mechanical Characteristics

| Product | HJT Monocrystalline soalr cell |
|------------------------|--|
| Format | 18BB, N-type, 182mm*91.75mm±0.25mm |
| Average Thickness (Si) | 130μm ±13μm |
| Front Surface(-) | 18 soldering pads (silver) Dark blue anti-reflecting ITO coating (Indium tin oxide) |
| Back Surface(+) | 18 soldering pads (silver) Dark blue anti-reflecting ITO coating (Indium tin oxide) |

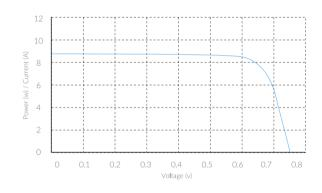


ELECTRICAL CHARACTERISTICS (STC)

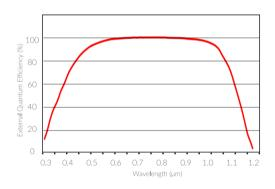
| Power Class | | | MS-G10-245 | MS-G10-246 | MS-G10-247 | MS-G10-248 | MS-G10-249 | MS-G10-250 | MS-G10-251 | MS-G10-252 |
|-----------------------|------|-----|------------|------------|------------|------------|------------|------------|------------|------------|
| Maximum Power | Pmpp | [W] | 4.10 | 4.12 | 4.14 | 4.15 | 4.17 | 4.18 | 4.19 | 4.21 |
| Short Circuit Current | Isc | [A] | 6.53 | 6.54 | 6.55 | 6.56 | 6.57 | 6.58 | 6.59 | 6.60 |
| Open Circuit Voltage | Voc | [V] | 0.747 | 0.747 | 0.747 | 0.747 | 0.747 | 0.748 | 0.748 | 0.748 |
| Efficiency | η | [%] | 24.5 | 24.6 | 24.7 | 24.8 | 24.9 | 25.0 | 25.1 | 25.2 |

^{*}PERFORMANCE AT STANDARD TEST CONDITIONS, STC: 1000 W/ m^{1} , 25 °C, AM 1.5 G

TYPICAL CURRENT/POWER-VOLTAGE CURVES (25.0%)



SPECTRAL RESPONSE



| PACKING SPECIFICATIONS | | | | TEMPERATURE COEFFICIENTS | | | |
|------------------------|------------|------------|--|--------------------------|---------------|-----------|--|
| pcs/box | box/carton | pcs/carton | | | Power (Pmax) | -0.26%/K | |
| 132 | 18 | 2376 | | | Current (Isc) | +0.055%/K | |
| | | | | - | Voltage (Voc) | -∩ 27%/K | |

Remind of Storage

If the sealing foil around the cell boxes is demaged, broken or opened, we suggest that:

- \bullet Store the cells in dry and clean place at room temperature
- Process the cells within 10 days after opening the seal.

深圳市泰晶太阳能科技有限公司

地址:深圳市宝安区松岗芙蓉路8号鑫伟润高新产业园

网址: www.macsunsolar.com 邮箱: info@macsunsolar.com



Macsun Solar Energy Technology Co., Ltd.

Add: Xinweirun Industrial Park, Furong Rd., Songgang Str., Baoan Dist., Shenzhen

Web: www.macsunsolar.com
E-mail: sales@macsunsolar.com